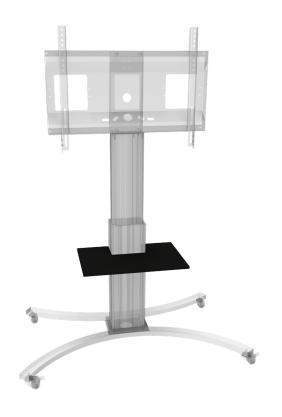


FRONT SHELF

CONNECTS TO CENTRAL ALUMINUM COLUMN



PRODUCT

Sturdy front shelf can be connected to the central column.

FEATURES

- > Compatible with SCETA and SCEXL series
- > Front shelf connects to the central column
- > Steel 2mm
- > Powder coated in black, RAL 9005
- Assembly material included (4x sliding block with thread, 4x nut with integrated washer)
- > Carries up to 10 kg





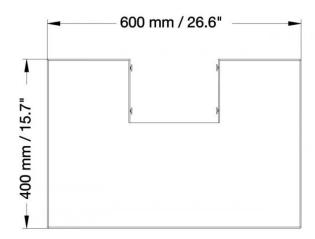
max. load 10 kg / 22 lbs

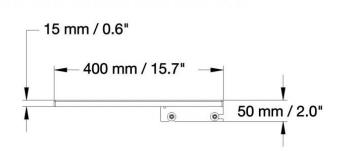
03/25/2025 Page 1/2



| Item number | FSH-SM | |
|------------------------|--------------------------------------|---------------------------|
| Load capacity | 10 kg | 22 lbs |
| Width / Height / Depth | 600 mm / 15 mm - 50 mm / 400 mm | 23.6" / 0.6" - 2" / 15.7" |
| Weight | 3,4 kg | 7.5 lbs |
| Packages | Package dimensions WxHxD | Package weight |
| FSH-SM | 610 x 60 x 410 mm / 24 x 2.4 x 16.1" | 3,9 kg / 8.5 lbs |

DIMENSIONS in mm / inch





MANUFACTURER:

CONEN Produkte GmbH

Conenstr. 4

54497 Morbach-Gonzerath

Phone: +49 Fax: +49

+49 (0) 6533 75-100 +49 (0) 6533 75-600

E-Mail: info@conenmounts.com

Germany

www.conenmounts.com



